



OUTLINE

- 1. Millennial Basics
- 2. Housing
- 3. Office
- 4. Retail
- 5. Hospitality
- 6. Closings



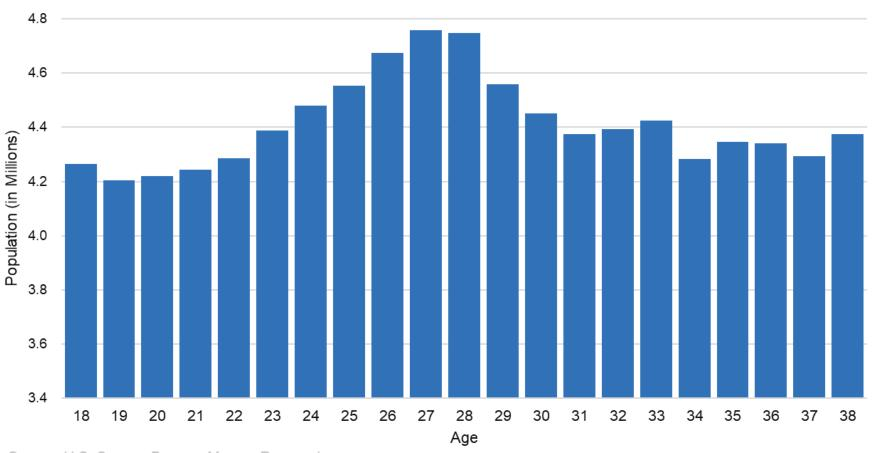
MILLENNIAL BASICS

- Born between 1980 and 2000
- 83 million
- The most educated generation
- Diverse
- ~75% of workforce by 2025
- Embracing homeownership



PEAK AGE RIGHT AROUND LIFESTAGE CATALYSTS

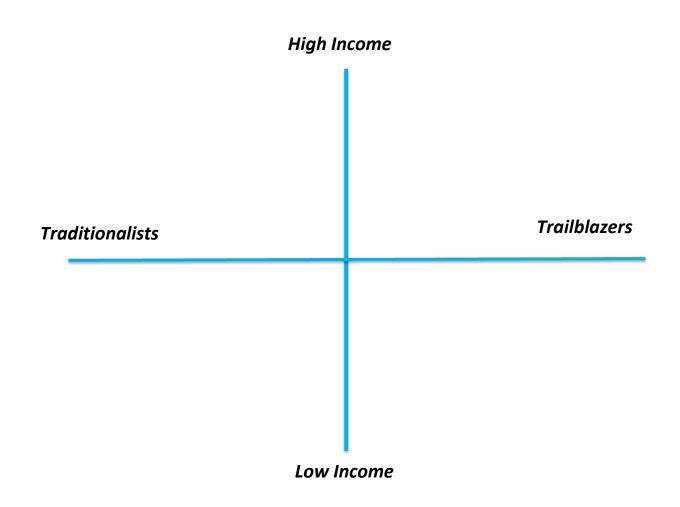
Millennials Population By Age



Source: U.S. Census Bureau; Meyers Research



SPECTRUM OF MILLENNIALS





TRADITIONALISTS



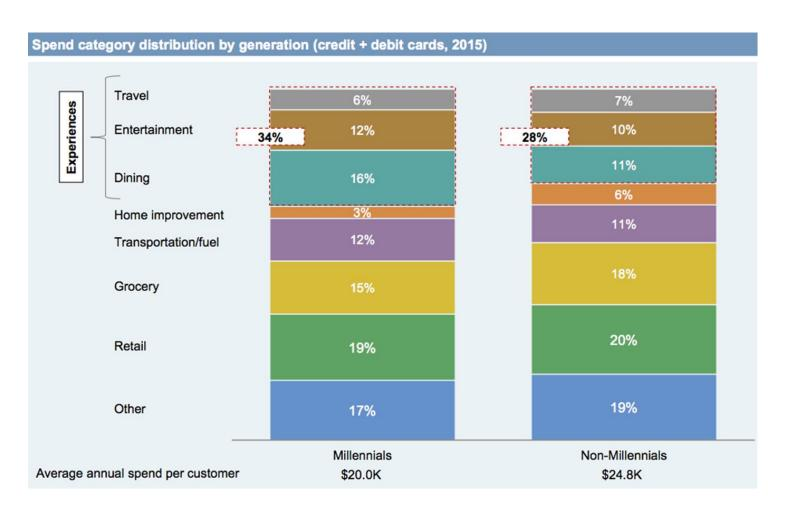


TRAILBLAZERS





SPENDING HABITS



Source: JPMorgan



EXPERIENCES OVER THINGS... FOR SOME

5 hrs · London, United Kingdom · 28

Excited about the food itinerary for this weekend - see you soon, Clayton!



26.2 miles from Marathon to Athens:)

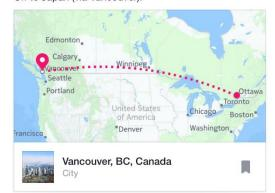


A great way to wake up!



3 hrs · Ottawa, ON, Canada · 3

Off to Japan (via Vancouver)!



13 mins · Los Angeles · 2

It begins



Paris #latergram





CUSTOMIZING IS STANDARD

Chipotle.



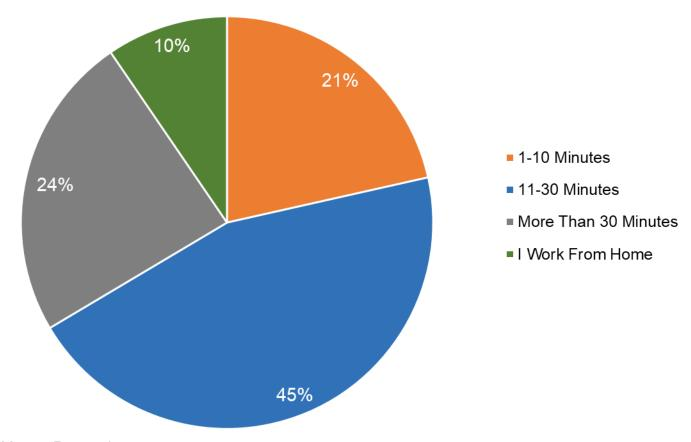






MILLENNIALS ARE NOT AS URBAN AS YOU'D THINK

How Long Is Your Commute Time?

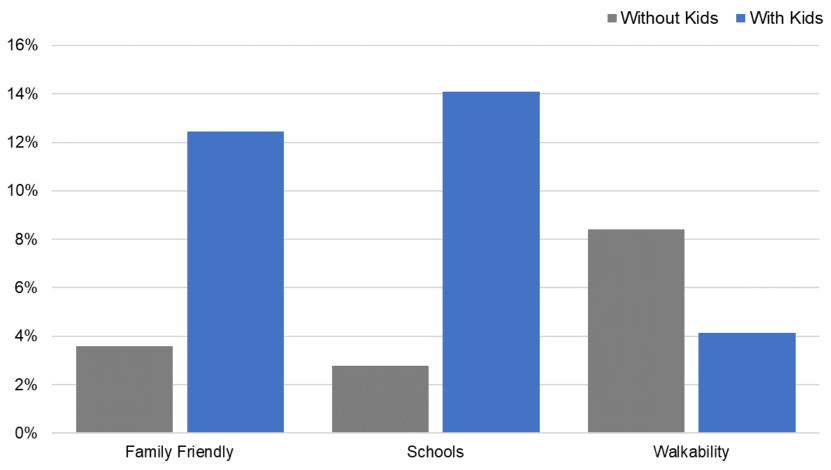


Source: Meyers Research



WALKABILITY BECOMES A LOWER PRIOIRTY WITH KIDS

Differences By Lifestage



Source: Meyers Research

CASE IN POINT



Kenneth 20 hrs · 44

Thinking about selling my house and moving to the burbs... Anyone else made this transition and can share your experience? I've been a city kid since I was born and never imagined myself in the burbs but with young kids starting school soon, it's been getting serious consideration.

HOUSING



COUNTIES IN ORLANDO #1 AND #5, TAMPA #11

Population Increase 2010-2016

25-44 Years Old

MSA	County	% Increase
Orlando	Osceola County, FL	28%
Denver	Denver County, CA	24%
Austin	Travis County, TX	23%
Washington, DC	District of Columbia, DC	22%
Orlando	Orange County, FL	18%
Austin	Williamson County, TX	18%
Houston	Montgomery County, TX	16%
Seattle	King County, WA	14%
San Francisco	Alameda County, CA	13%
North Part/Sarasota	Manatee County, FL	13%
Tampa	Hillsborough County, FL	13%
San Francisco	San Francisco County, CA	13%
Houston	Harris County, TX	11%
Charlotte	Mecklenburg County, NC	11%
Salt Lake City	Salt Lake County, UT	11%
New York	Kings County, NY	10%
Tampa	Pasco County, FL	6%
North Part/Sarasota	Sarasota County, FL	1%



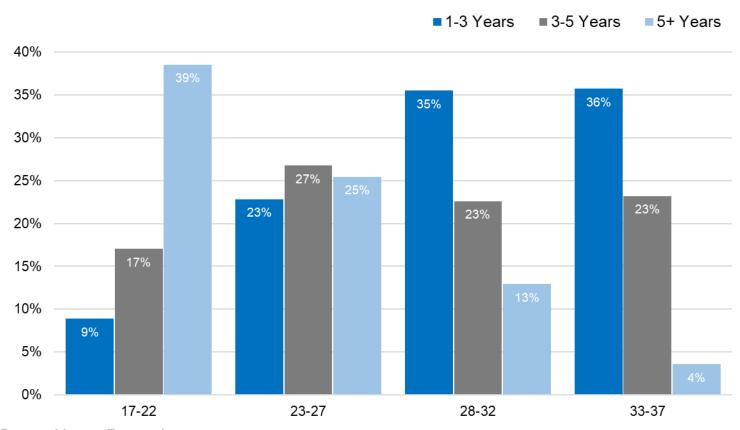
Is it financially more favorable to rent or own in Tampa?

Own



35% OF OLD MILLENNIALS PLAN TO BUY IN 1-3 YEARS

Expected Time Until Home Purchase By Age

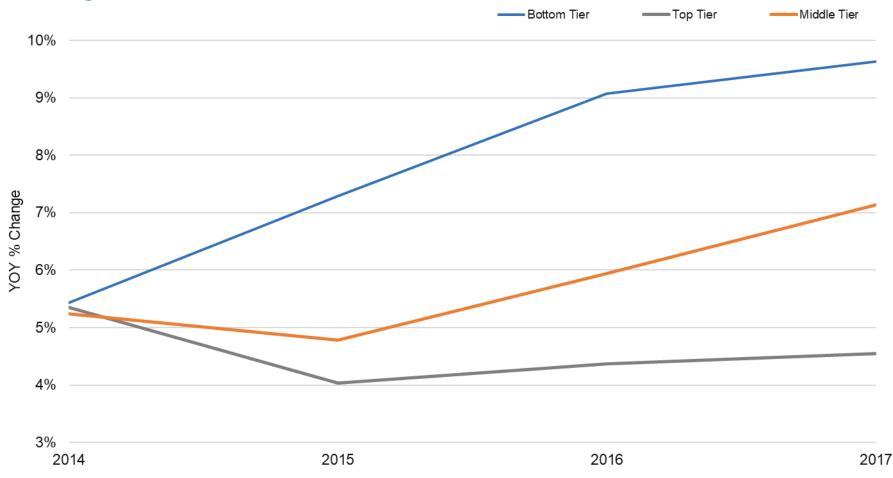


Source: Meyers Research



YTD, BOTTOM PRICES UP 10% VS. 5% FOR TOP TIER

Change in US Home Values



The bottom tier represents the bottom third of home values. The top tier represents the top third of home values.

TAMPA WAGES GREW 5% OVER THE PAST 2 YEARS

Wage, Home Price, and Rent Increase from 2014-2016

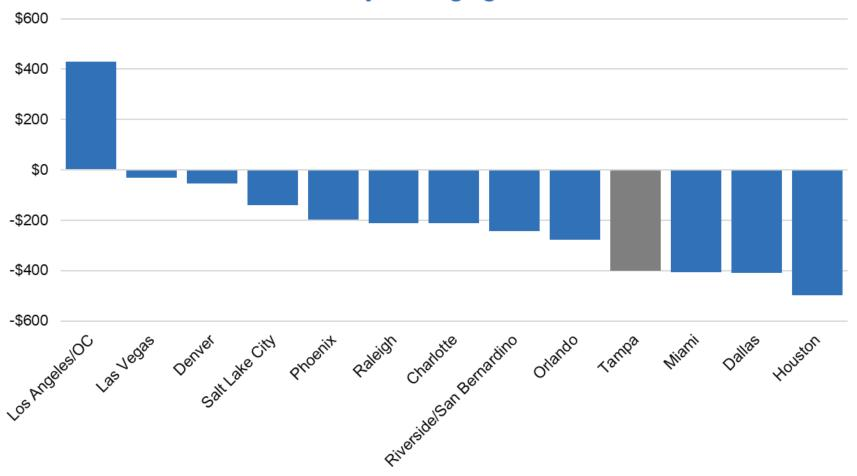
Area	Wage	Median SF Existing Home Price	Rent
United States	5%	13%	9%
Orlando	7%	18%	12%
Tampa	5%	23%	12%

Source: BLS; Public Record Data, MPF, Meyers Research



MATH IS ON HOUSING'S SIDE COMPARED TO RENTING

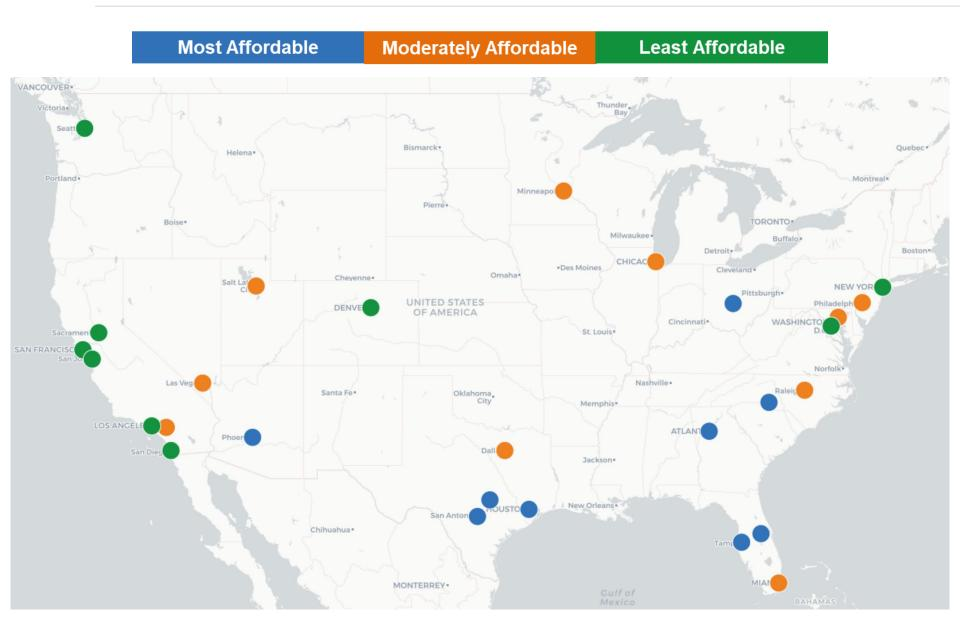
Difference Between Monthly Mortgage and Rent*



Source: Zillow; Public Record Data; Meyers Research *Monthly mortgage is calculated from median SFD new home price



SACTO, DENVER, DALLAS, & RALEIGH ARE THE OUTLIERS





ROOMMATES IN A FOR-SALE COMMUNITY?



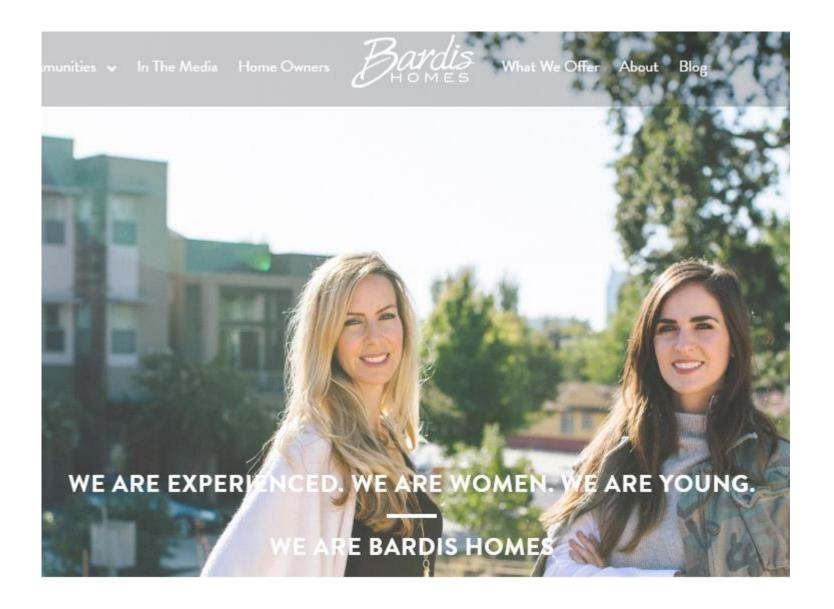
Bardis Homes

THE MILL AT BROADWAY

We anticipated that some Mill at Broadway homeowners and households may include **sharing the home** with other adult family members, friends, or roommates. Many of the homes have been designed with this option in mind, creating **dual-master bedroom** homes which can comfortably accommodate private bedrooms and bathrooms for separate housemates.



FEMALE & MILLENNIAL-LED COMPANY





LOCALLY INFLUENCED BY A MILLENNIAL





Tampa's rent grew more than 4% last year

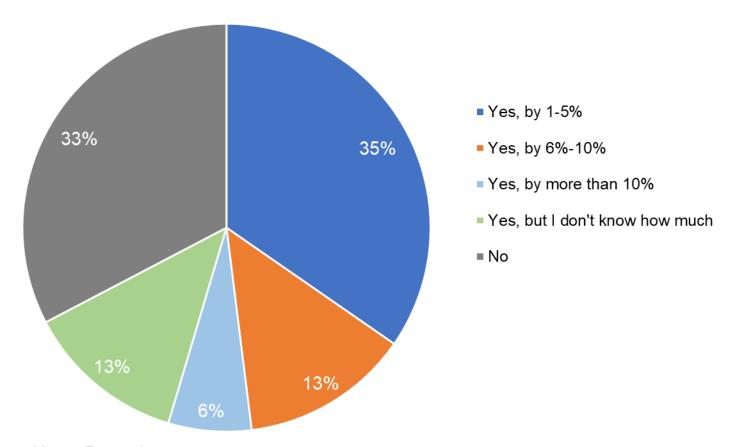
True or False?

False



70% OF MILLENNIALS SAW THEIR RENT RISE

Did Your Rent Increase In The Past Year?

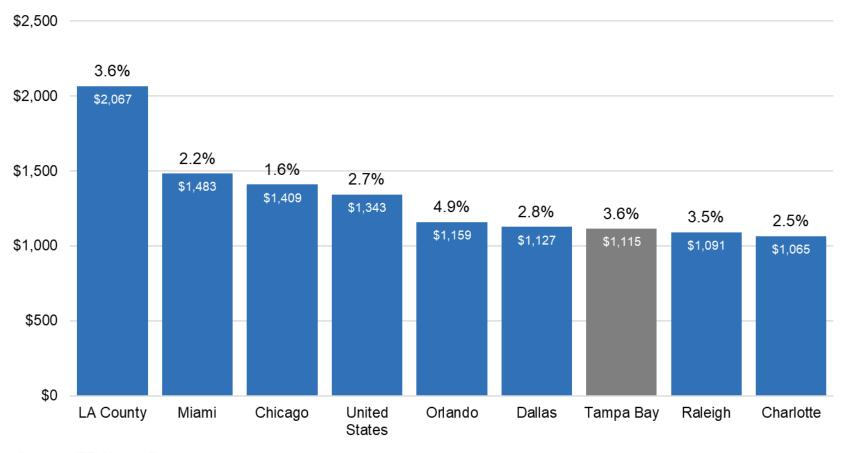


Source: Meyers Research



RENT IN TAMPA ON-PAR WITH SIMILAR CITIES

Monthly Rent

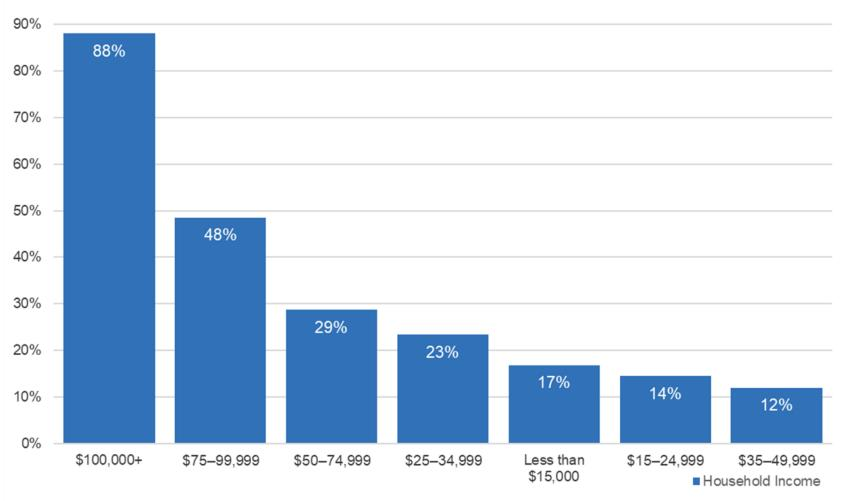


Source: MPF; Meyers Research



MILLENNIALS & BOOMERS OFTEN RENTING BY CHOICE

Change Of Rental Households By Income From 2006-2016



Source: Harvard's American Rental Housing Report; Meyers Research

OFFICE

What percent of co-working space users are under 30?

- a) 5%
- b) 22%
- c) 45%
- d) 65%

b) 22%



LARGEST GROWTH MARKET: COLLABORATIVE SPACE





COLLABORATE SPACE BY THE NUMBERS

39 is the median age with 22% of users under 30

30-40% of users are from Fortune 500 Companies (Deloitte, Chipotle...)

51% of users are employees at companies, with 32% freelancers and 12% entrepreneurs



CREATIVE LOFTS IN MIXED-USE ENVIRONMENT

Amenities include:

- Outdoor moving screen
- Dog park
- Rock climbing wall

- Roof top gathering space
- Food truck park





THE MET: CATER TO NEW DECISION MAKERS

Handle Bizat the MET

State-of-the-art conference center, training facility and huddle areas with convenient access to outdoor workspace available for exclusive tenant reservation or impromptu meetings.







A NOTE OF CAUTION ON OPEN FLOORPLANS





SHOULD OFFICES HEAD TO THE SUBURBS OR CITIES?

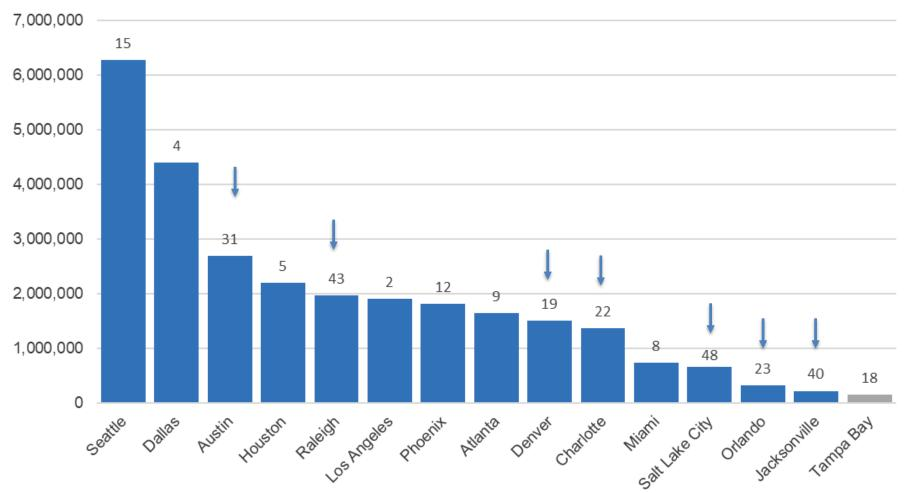






TAMPA HAS ROOM FOR GROWTH

Office Space Under Construction/Renovation (s.f.)- 4Q17*



Source: CBRE; Meyers Research *Number above bar indicates population rank

RETAIL


Shopping ____ comprises 10% of overall sales activity

- a) In store
- b) Online
- c) With Amazon
- d) In catalogues

b) Online

DOUBLE-DIGIT YOY GROWTH IN INDUSTRIAL LAND PRICES DUE TO E-COMMERCE

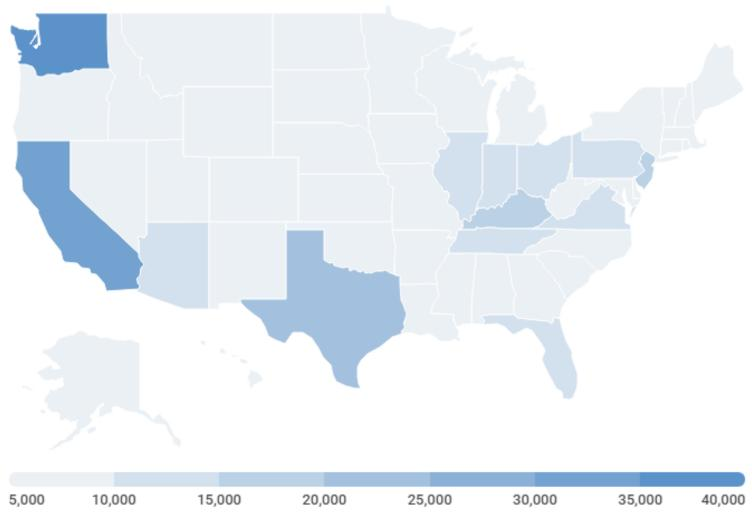






NOT EVERY STATE IS AMAZON HEAVY

Number of Amazon Employees



Source: GeekWire; Indeed; Meyers Research

DID TAMPA MISS OUT?


'Not welcome here': Amazon faces growing resistance to its second home



E-Commerce Isn't The Real Enemy Of Brick And Mortar Retail, Boredom Is



TRANSFORMATION: CREATE EXPERIENCES



HOSPITALITY



What percent of Marriott's new construction in 2017 was built using modular construction (pre-fab)?

- a) 0%
- b) 13%
- c) 20%
- d) 32%

b) 13%

COST INCREASED ACROSS THE BOARD

Commodity	% From Previous Peak	YOY Change
Ready Mix Concrete*	20%	4%
Gypsum	15%	7%
Plywood and Engineered Wood	9%	10%
Framing Lumber	8%	29%

Source: NAHB; BLS; Meyers Research *Previous peak was in 2009



PREFAB WITH MARRIOTT: 50 PROJECTS





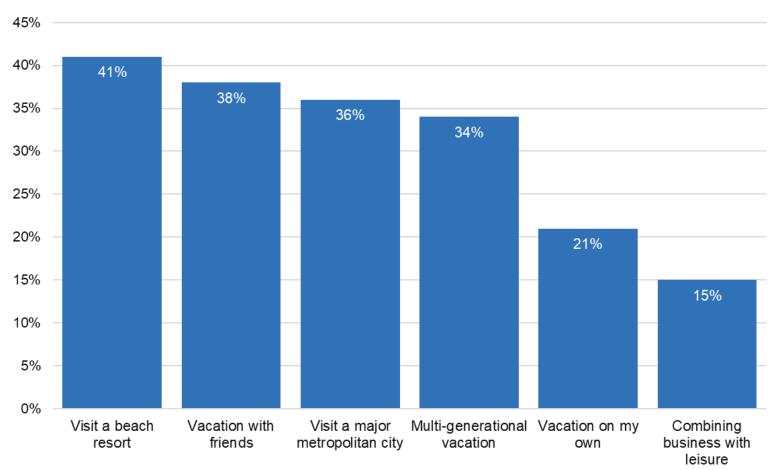
INTRODUCING YOUR FUTURE GUESTS

- 10% of Millennials want to travel more in the future
- Almost 50% of Millennials have kids
- Peak earnings: 40 for women, 49 for men



BEACH RESORTS SCORE HIGH

Types of Future Vacations For Millennials With Kids



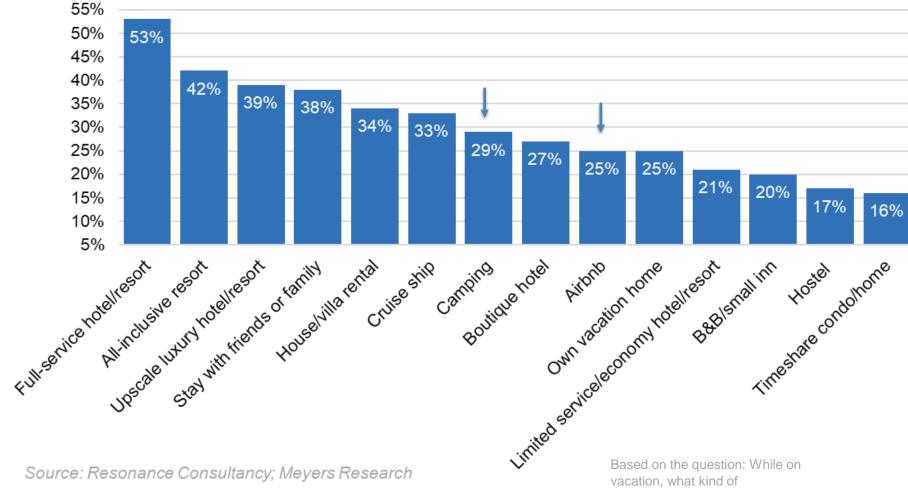
Source: Resonance Consultancy; Meyers Research



IS PRICE THE DRIVING FACTOR?

Accommodation Preferences For Millennials


Income \$100K+



accommodation do you prefer?



"HISTORIC" ACE HOTEL, DOWNTOWN LA





SUITE 3.5X MORE EXPENSIVE



\$299	0
\$309	0
\$349	0
\$349	0
\$359	0
\$459	0
\$1099	0
	\$309 \$349 \$349 \$359 \$459



TAMPA TICKS THE BOXES FOR YOUNG PEOPLE

- Water
- Low crime
- Relative affordability
- Manageable traffic
- Bars
- Nightlife
- Warm weather
- Culture/soul
- Well-connected community of entrepreneurs and startups



WATER STREET TAMPA: THE GAME CHANGER?











CONCLUSIONS

- Tampa is well positioned for future growth
- Demographics are in your favor
- Catering to the wrong Millennial can have longlasting impacts
- Price-value equation is heightened for Millennials
- Experiences are the new things
- Every industry is changing so innovation is the key to future success

